Step 1: You can log into our team accounts in 1 of 2 ways:

- *Option 1:* Visit https://admin.rampcms.com/login
- *Option 2:* Visit <u>www.saskatoonyouthsoccer.ca</u> and click Admin login located at the top left-hand corner of the Saskatoon Youth Soccer Inc. website

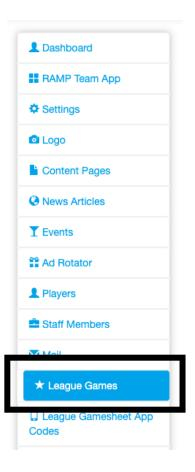


Step 2: Insert username e.g SYSI 78966, and password.

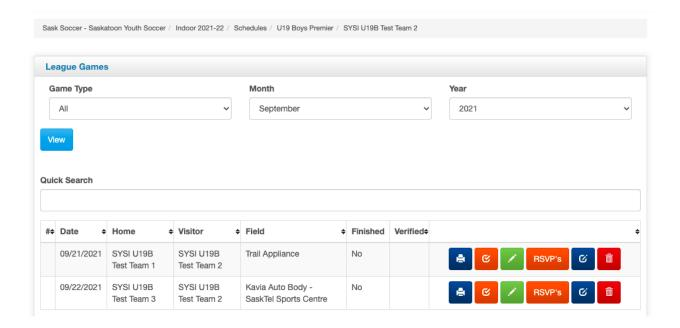


Game Sheet Reporting – HOME TEAM

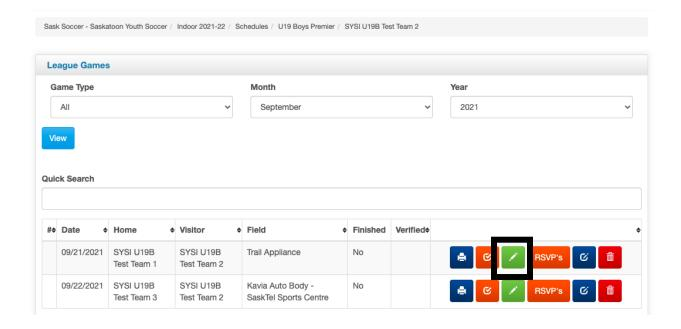
Step 1: Click League Games; located in menu on the left hand of your screen



Step 2: Select game from list

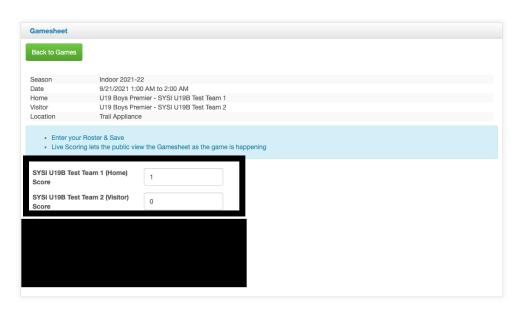


Step 3: Click the green pencil



Step 4: Enter score of game (within 48 hours of completion of game)

 Note ~ Please skip step 4 if you are part of a U11 team because there is no standing or scores in U11.



Step 5: Upload Game Sheet (within 48 hours of completion of game)

- Click Choose File & select file you want to upload
 - Name files as such, Sept 21 _ SYSI U19B Test Team 1 vs SYSI U19B Test Team 2
- Select File Type Game sheet

Step 6: Click Back to games or log out